
Nilfisk Walk-behind sweepers

Nilfisk SW 700S/850S





The ideal solution for small- to mediumsized sweeping jobs





Patented vertical flap allows one path collection of large debris (SW 850S)

The Petrol version for outdoor use is equipped with Honda engine Nilfisk SW 700S is the perfect choice for small outside areas and the SW 850S for medium outside areas, such as petrol stations, parking areas, school yards or inside factories and warehouses. The SW 700S and SW 850S improve cleaning efficiency and significantly increase productivity. SW 850S sweeps up to 3690 m² an hour (theoretical), which is six times more productive than cleaning with traditional brooms. Robust design enables the SW 700S and SW 850S to resist day to day knocks and bumps, last longer and deliver excellent performance during their entire lifetime.

The machine is extremely quiet, comfortable and easy to use. Time needed for regular machine maintenance is significantly reduced thanks to the unique Nilfisk-Advance no tool concept. The system allows easy inspection and change of filters and brushes minimising downtime and saving money.

- Available in battery and petrol powered versions for either indoor or outdoor use
- Excellent cleaning results on carpeted surfaces with the soft main brush (optional)
- Available with electric filter shaker system (battery version)
- Light and easy to handle
- Battery charger on-board (optional)
- Ergonomic adjustable drive handle
- Polyethylene construction to avoid rust and corrosion risks





Technical specifications

Description	Unit	SW 700S B	SW 700S P	SW 850S B	SW 850S P
Motor power source		12V Battery	Petrol	12V Battery	Petrol
Motor brand		AMER	HONDA	AMER	HONDA
Productivity rate theoretical/ actual	m²/h	3200/2400	3200/2400	3700/2800	3700/2800
Working width (w/right sidebrush)	mm	700	700	820	820
Maximum power		600 W	2.2kW	600 W	2.2 kW
Max. speed	km/h	4.5	4.5	4.5	4.5
Hopper volume	I	40	40	50	50
Main filter area	m²	2	2	2	2
Length x width x height	cm	103x66x81	103x66x81	107x78x84	107x78x84
Weight	kg	85	95	90	105


CE Specifications and details are subject to change without prior notice.



Nilfisk-Advance A/S Sognevej 25 DK-2605 Brøndby Denmark Tel.: +45 43 23 81 00 Fax: +45 43 43 77 00 mail.com@nilfisk-advance.com www.nilfisk.com

Nilfisk Walk-behind sweeper

Nilfisk SW 750





Quiet and easy cleaning



It's easy to assume that all walk-behind sweepers are the same. Or that if you've seen one, you've seen them all. But it's not so. The new SW 750 sweeper from Nilfisk-Advance is so superior in so many ways, that it really does stand apart from the crowd.

First of all, this battery powered, truly versatile sweeper can go anywhere and be used for cleaning everything from retail areas to gas station forecourts. With the carpet kit, it can even clean soft floors. What's more, it comes with an onboard charger as standard to save time. Moreover, it cleans so silently that it can be used even in the most noise sensitive areas. At just 59dbA, the SW 750 is suitable for daytime cleaning without risk of causing disturbance. In fact, the entire design is so efficient, and so cleverly thought-out, that productivity is assured even with an inexperienced operator, while operating costs are minimized.





The handle is fully adjustable to suit each individual operator. It folds down completely to simplify storage.



Thanks to the polyester filter the SW 750 can be used in both dry and humid areas.



Carpet kit

Quality features and better reliability

- Silent running. At just 59 dbA, the SW 750 can be used in even the most noise sensitive areas
- Onboard battery (46Ah) and battery charger are supplied as standard. Simply plug in the charger and you're ready to clean
- Standard battery provides up to 2 hours run time on hard floors, allowing sweeping of approximately 6,000 sq.mtrs. Optional 77 Ah battery increases running time to 3.5 hours
- Large wheels and traction drive, plus the balanced location of the battery above the rear axle, provide excellent manoeuvrability, even on carpeted floors
- No tools are needed for changing all usable parts. Speeds up servicing and optimises productivity
- Wide sweeping path of 720 mm (main brush 500 mm + right side brush) provides fast cleaning and theoretical productivity of 2,900 sq.mtrs/hour



The plug-in onboard battery charger ensures continuous and hassle-free operation.



The main and side brushes are adjustable to ensure perfect pressure on the floor at all times and in all conditions.

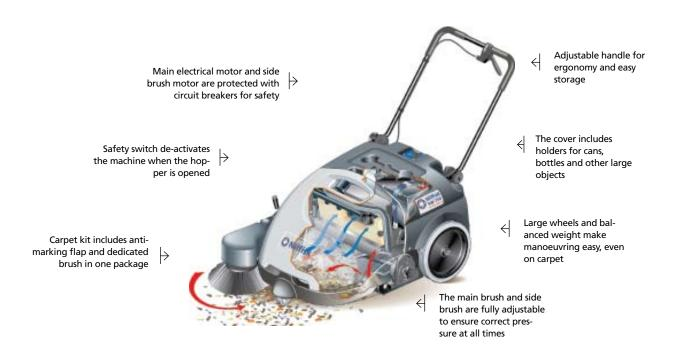








Innovations that maximise performance



Technical specifications

Description	Unit	SW 750	
Motor power source		Battery 12V - 200W	
Motor brand		Amer	
Productivity rate theoretical/ actual	m²/h	2900/2300	
Sweeping width (w. sidebrush)	mm	720	
Sound pressure level	dB(A)	59	
Max. speed	km/h	4	
Hopper volume	litre	60	
Max. dumping height	cm	manual	
Main filter area	m²	1	
Dimensions (L x W x H)	mm	998x797x621	
Weight	kg	68	

CE Specifications and details are subject to change without prior notice.



Nilfisk-Advance A/S Sognevej 25 DK-2605 Brøndby Denmark Tel.: +45 43 23 81 00 Fax: +45 43 43 77 00 mail.com@nilfisk-advance.com www.nilfisk.com